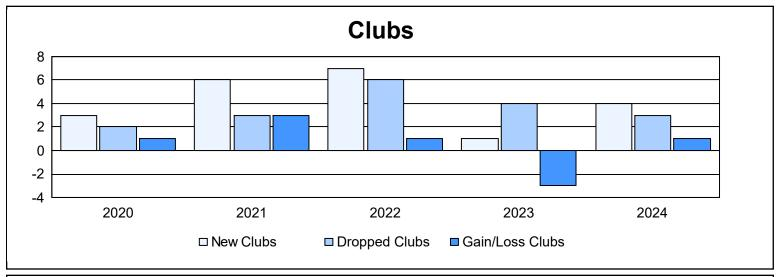
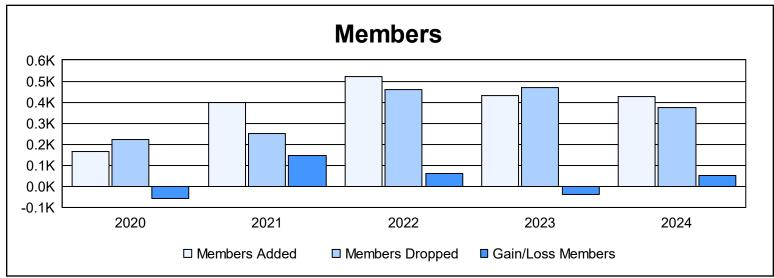
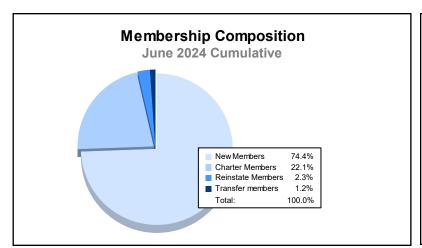
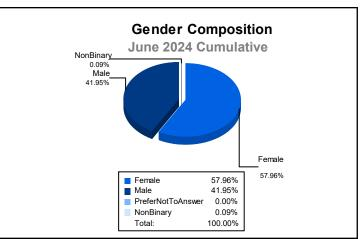
District 414 As of June 2024 Cumulative

Year	New Clubs	Dropped Clubs	Gain/ Loss Clubs	New Members	Charter Members	Reinstate Members	Transfer Members	Total Member Added	Total Members Dropped	Gain/ Loss Members
2019-2020	3	2	1	86	69	11	1	167	223	-56
2020-2021	6	3	3	246	149	2	2	399	251	148
2021-2022	7	6	1	290	195	34	2	521	459	62
2022-2023	1	4	-3	338	41	47	5	431	468	-37
2023-2024	4	3	1	317	94	10	5	426	373	53
Average	4	4	1	255	110	21	3	389	355	34









MBR0065 Page 2 of 2 8/14/2024 5:24:43PM